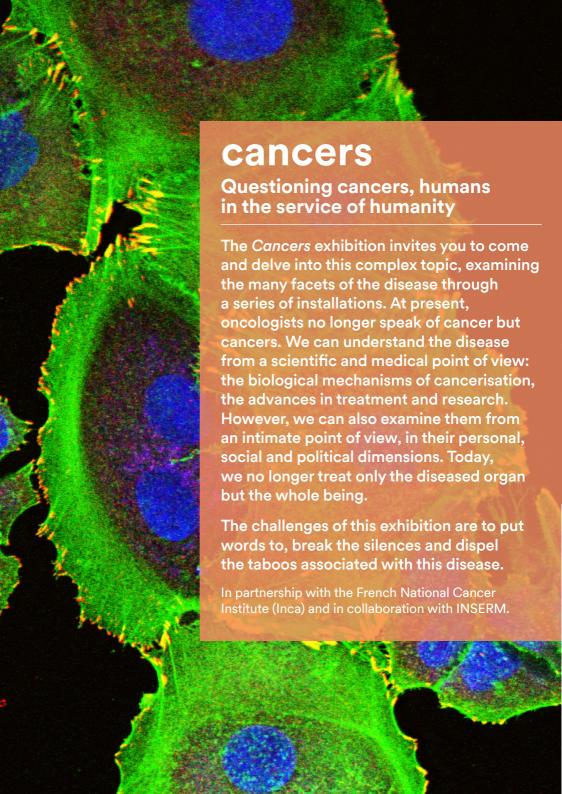
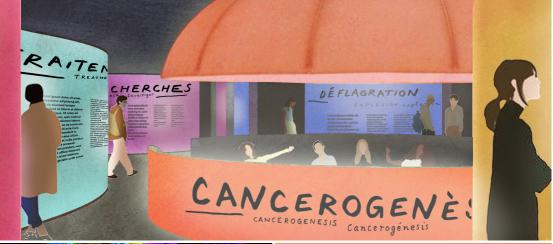
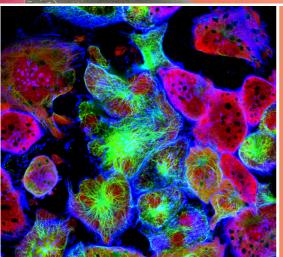


# cancers

exhibition project







#### HIGHLIGHTS

The high points are five audiovisual installations: the biological description of carcinogenesis, the explosion of the diagnosis disclosure, available, and the current state of affairs in terms of research.

At the crossroads of these installations, five physical totems offer a collated, specialised message on precise points: detection and diagnosis techniques, support care, returning to work after cancer, preconceived ideas, as well as animals and their fight against the disease.

The final part of the exhibition is entirely devoted to prevention.

CELLULE

LE CANCER DANS L'HISTOIRE DE L'ÉVOLUTION

DE LA CELLULE SAINE À LA CELLUCE

QUESTIONNER ÉVOLUTION

LE CANCER DANS L'HISTOIRE DE L'EVOLUTION

CANCER IN THE HISTORY OF EVOLUTION

FROM HEALTHY de células sanas a células CELLS TO cancersas

CANCER CELLS DÉFLAGRATION

QUESTION CANCERS

cancer en la historia de la evolución

Cuestionar los canceres L'HISTOIRE DE L'ÉVOLUTION

RECHERCHE LE CANCER DANS

TRAITEMENTS icomo se tratan

canceres? ETAT DES LIEUX DES RECHERCHES

HOW ARE CANCERS TREATED ?

# Good to know

Presentation at the Cité des sciences et de l'industrie from September 2022 to August 2023.

#### **Audience**

All audiences from 14 years old.

#### Accessibility

Universal accessibility.

#### Surface area

400 sq. m

#### Languages

French, English, Spanish

### **Contacts**

Universcience Export Department 30, avenue Corentin-Cariou 75019 Paris (France)

contactpro@universcience.tr Tel : + 33 (0) 1 40 05 73 53

## Browse our catalogue

www.universcience.fr/exhibitionservices/

## universcience